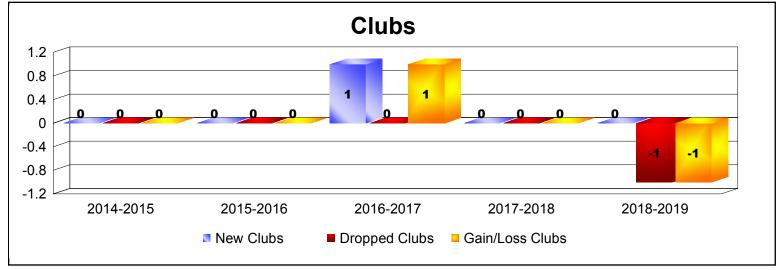
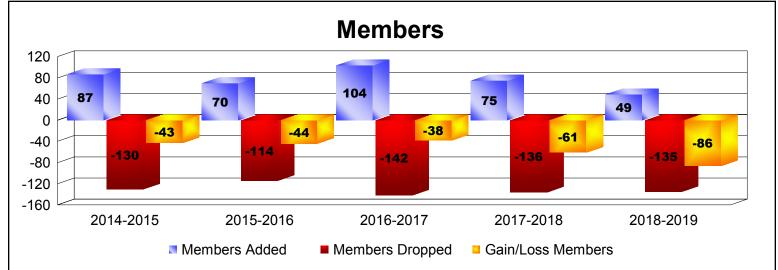
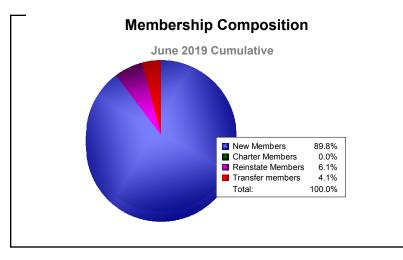
District 14 E

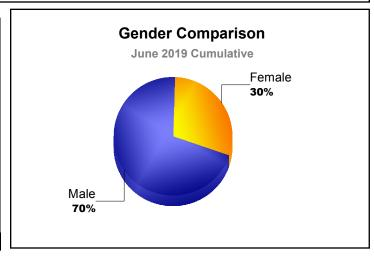
As of June 2019 Cumulative

| Year | New Clubs | Dropped Clubs | Gain/ Loss Clubs | New Members | Charter Members | Reinstate Members | Transfer Members | Total Member Added | Total Members Dropped | Gain/ Loss Members |
|-----------|--------------|------------------|------------------------|----------------|--------------------|----------------------|---------------------|--------------------------|-----------------------------|--------------------------|
| 2014-2015 | 0 | 0 | 0 | 82 | 0 | 1 | 4 | 87 | -130 | -43 |
| 2015-2016 | 0 | 0 | 0 | 64 | 0 | 4 | 2 | 70 | -114 | -44 |
| 2016-2017 | 1 | 0 | 1 | 70 | 31 | 2 | 1 | 104 | -142 | -38 |
| 2017-2018 | 0 | 0 | 0 | 66 | 2 | 4 | 3 | 75 | -136 | -61 |
| 2018-2019 | 0 | -1 | -1 | 44 | 0 | 3 | 2 | 49 | -135 | -86 |
| Average | 0 | 0 | 0 | 65 | 7 | 3 | 2 | 77 | -131 | -54 |









MBR0065 Page 1 of 1 10/3/2019 3:06:54PM